Basic Procedural Manual for Special Immigrant Juvenile Status (SIJS) Predicate Orders in Illinois

Updated February 2025



111 W. Jackson Blvd. Suite 800 Chicago, Illinois 60604 Phone 312-660-1370 Fax 312-660-1505 www.immigrantjustice.org

Please Note:

This document is a brief guide to SIJS predicate order practice in Illinois. It does not purport to discuss all aspects of immigration practice related to SIJS. Any individual considering applying for SIJS should be fully screened by a competent immigration attorney prior to attempting to obtain a predicate order. Additional sources should be consulted when more complex questions regarding current law and procedure arise.

This manual was possible due to significant drafting contributions of Lizzy Westrope, Associate at DLA Piper, and the expert advice of Rebekah Rashidfarokhi, Director of Guardianship and Immigration Programs for Children at Chicago Volunteer Legal Services.

Table of Contents

	1
Part 1: NIJC's Pro Bono Program	2
THE NATIONAL IMMIGRANT JUSTICE CENTER	2
NIJC'S CLIENTS	2
NIJC'S PRO BONO PARTNERSHIPS	3
TAKING A CASE	4
KEY CONTACTS	4
Part 2: The Basics of SIJS	5
COMMON ACRONYMS	5
WHAT IS SIJS?	5
WHO BENEFITS FROM SIJS?	7
SIJS STATUTORY AUTHORITY	7
SIJS LEGISLATIVE HISTORY: A LONG-DELAYED FEDERAL PROCESS	8
SIJS LEGISLATIVE HISTORY: ILLINOIS	9
THE SIJS PREDICATE ORDER	10
1. "CUSTODY" DETERMINATION	11
2. REUNIFICATION WITH ONE OR BOTH PARENTS IS NOT VIABLE	12
3. DUE TO ABUSE, NEGLECT, ABANDONMENT, OR A SIMILAR BASIS	13
4. NOT IN CHILD'S BEST INTEREST TO RETURN	
Part 3: The State Court Process	15
WHAT TYPE OF CASE DO I FILE?	15
PREDICATE ORDER CASE ROADMAP	16
STEP ONE: REVIEW CASE FILE AND MEET WITH CLIENT	17
STEP TWO: DRAFT AND FILE PETITION	18
E-FILING IN ILLINOIS	19
A. APR AND PARENTAGE CASES	19
	20
STEP 3A: PERFECT SERVICE OF PROCESS	20
STEP 4A: DRAFT PROPOSED ORDER & SCHEDULE FINAL HEARING	25
STEP 5A: PREPARE THE CLIENT FOR HEARING	26
STEP 6A: APPEAR IN COURT	27
Possible Outcomes and Next Steps	28

B. GUARDIANSHIP CASES	28
STEP 3B. PROVIDE NOTICE TO APPROPRIATE PARTIES	31
STEP 4B. DRAFT PROPOSED ORDER & SCHEDULE FINAL HEARING	33
STEP 5B: PREPARE THE CLIENT FOR HEARING	34
STEP 6B: APPEAR IN COURT	34
SPECIAL INSTRUCTIONS FOR POST-18 GUARDIANSHIP CASES	35
rt 4: Celebratel NLIC on Social Media	37

Part 1: NIJC's Pro Bono Program

THE NATIONAL IMMIGRANT JUSTICE CENTER

NIJC is dedicated to ensuring human rights protections and access to justice for all immigrants, refugees and asylum seekers. NIJC provides direct legal services to and advocates for these populations through policy reform, impact litigation, and public education. Since its founding more than three decades ago, NIJC has been unique in blending individual client advocacy with broad-based systemic change.



NIJC operates in three pillars:

- 1. Direct legal services
- 2. Federal impact litigation
- 3. Advocacy and policy

These three pillars all work towards NIJC's mission:

NIJC is dedicated to ensuring human rights protections and access to justice for all immigrants, refugees and asylum seekers.

With a staff of over 150 and the support of nearly 2,000 pro bono volunteers from leading law firms and in-house corporate counsel across the U.S., NIJC has made critical advances in the lives of thousands of immigrants, refugees and asylum seekers over the years. Every year, NIJC provides legal services to thousands of immigrants through specialized programs focusing on the specific needs of especially vulnerable populations.

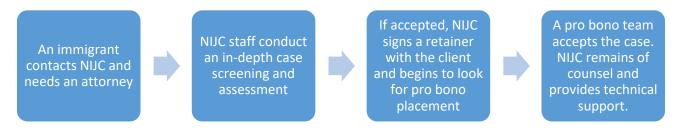
NIJC'S CLIENTS

Because of the strength of our pro bono network, we provide direct legal services to approximately 9000 non-citizens every year. NIJC's clients are adults and children who have fled civil wars, violence, and persecution around the globe. All of NIJC's clients live at 200% or more below the Federal Poverty Guidelines. Many have experienced trauma in the form of violence along with prolonged stress and poverty. Individuals and families leave their countries for a variety of reasons and many are seeking protection, whether from persecution in their home country or injustice in the United States.

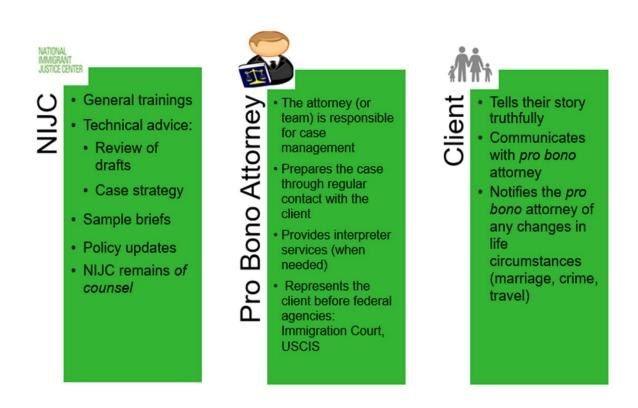
NIJC'S PRO BONO PARTNERSHIPS

NIJC's pro bono program relies on volunteer attorneys. NIJC understands that pro bono attorneys may not have previous immigration or family law experience and so we NIJC provide the necessary training, materials, support and consultation to competently represent NIJC clients.

Prior to placing a case with a pro bono attorney, NIJC thoroughly screens each case.

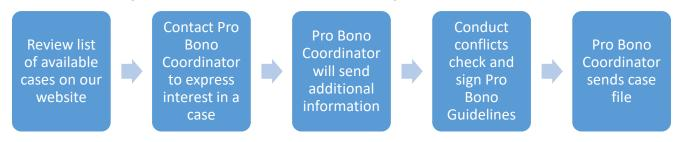


Our pro bono partnerships involve the pro bono team, the client and NIJC staff. NIJC provides significant support to pro bono attorneys so they can best represent their clients and contribute to a fair justice system.



TAKING A CASE

To take an NIJC pro bono case, follow these basic steps:



Below is a list of general pro bono opportunities available at NIJC. For more information regarding additional pro bono opportunities at NIJC, please visit www.immigrantjustice.org.



KEY CONTACTS

NIJC staff members involved with the NIJC SIJS Predicate Order Pro Bono program:

Name	Phone	Email	Role
Charlotte Sall	312.224.1187	csall@immigrantjustice.org	Pro Bono
			Manager
Berenice	773.672.6607	bsanchezruiz@immigrantjustice.org	SIJS Pro Bono
Sanchez Ruiz			Coordinator
Hillary	773.672.6601	hrichardson@immigrantjustice.org	Managing
Richardson			Attorney
Dominique	312.224.1425	dommejia@immigrantjustice.org	Supervising
Mejia			Attorney

Part 2: The Basics of SIJS

COMMON ACRONYMS

AG Attorney General

APR Allocation of Parental Responsibilities (formerly known as custody)

CANTS Child Abuse and Neglect Tracking System

DCFS Department of Children & Family Services

DHS Department of Homeland Security

DOJ Department of Justice

EOIR Executive Office for Immigration Review

FOIA Freedom of Information Act

ICE Immigration and Customs Enforcement

IJ Immigration Judge

IMDMA Illinois Marriage & Dissolution of Marriage Act

INA Immigration and Nationality Act

LEADS Law Enforcement Automated Data System

LPR Lawful Permanent Resident

NTA Notice to Appear

WHAT IS SIJS?

What: A form of immigration relief available to immigrant children who have suffered abuse, abandonment, or neglect by a parent.

Who: Available to unmarried immigrant children living in the United States.

Benefits: Protects a child from deportation; leads to permanent residency (green card)

and eventually citizenship

Special Immigrant Juvenile Status (SIJS) allows immigrant children who cannot reunify with a parent due to abuse, abandonment, or neglect to obtain lawful permanent immigration status. The Immigration and Nationality Act ("INA") and implementing regulations lay out the requirements for SIJS eligibility. To qualify for SIJS, a child must be:

- Under 21 years of age;
- Unmarried;

- Present in the United States; and
- A "juvenile court" has:
 - Declared the child dependent on the court or placed them under the custody of a state agency, department, individual or entity;
 - Determined that child's reunification with one or both parents is not viable due to abuse, neglect, abandonment, or a similar basis under state law;
 - Determined that it would not be in the child's best interest to return to her home country; and
- the Secretary of Homeland Security consents to the grant of SIJ status
 INA § 101(a)(27)(J), 8 § CFR 204.11

A THREE STEP SIJS PROCESS

Obtaining lawful status for an immigrant child through SIJS is a three-step process:

- 1. The child must obtain a predicate order from a state juvenile court;
- 2. The child files their petition with USCIS to be declared a Special Immigrant Juvenile, using Form I-360;
- 3. If USCIS approves the SIJS petition, the child may apply for lawful permanent residence ("LPR status" or a green card), using Form I-485. Approval of Form I-485 gives the child permanent status in the

United States and puts them on a path to citizenship.

SIJS: Three-Step Process

Protection from Deportation Citizenship!

Child files application for LPR status (green card)

State Court enters order with SIJS findings

Child files application for LPR status (green card)

Access to Higher Education

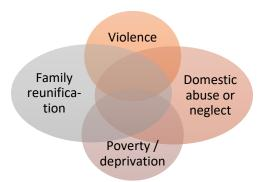
Due to visa backlogs, children approved for SIJS must wait several years before they can proceed to Step 3 and request LPR status. NIJC's SIJS Pro Bono Project currently engages with pro bono attorneys for the <u>first step only</u> of this process. Therefore, this manual will focus primarily on **Step 1 – the SIJS predicate order**.

SIJS is unique in that before a child can submit an immigration petition, they must first obtain an order with special findings, called a "predicate order," from a state juvenile court. The involvement of state juvenile courts in the SIJS process reflects Congress' judgment that juvenile courts - those that make decisions about the care and welfare of children - are best suited to make findings relating to a child who has been abused, abandoned, or neglected. Once the child obtains the predicate order with the required findings, they may submit a petition for SIJS to USCIS. If USCIS approves the SIJS petition, the child may

then apply for Lawful Permanent Resident status, also known as a green card. After five years as a Lawful Permanent Resident, the child may apply for U.S. citizenship.

WHO BENEFITS FROM SIJS?

Immigrant children living in the U.S., who meet the above requirements, are the direct beneficiaries of this form of protection. Every child's story is different.



Some of NIJC's clients traveled to the United States alone as unaccompanied immigrant children (UICs) while others came with their parents or families. Children flee their home countries for complicated and interrelated reasons. Some were suffering from poverty and had no caregiver who could provide them with basic needs like shelter and food. Others have experienced mental, physical, or sexual abuse by their parents, caregivers, or others in the community. Overall, we believe that every child has a right to representation and a right to a safe childhood.

It is important to note that even after a child approved for SIJS becomes a U.S. citizen, they may never submit immigration petitions for either of their parents, even if only one parent was abusive or neglectful.

The next section will walk through the legislative history. This information may help your advocacy and ensure best representation for the client.

SIJS STATUTORY AUTHORITY

Federal Laws	 INA § 101(a)(27)(J): definitions INA § 245(h): adjustment TVPRA § 235(d)(6): age-out protections
Regulations	•8 CFR 204.11, 205.1, 245.1
USCIS Guidance	 USCIS Policy Manual Vol. 6, Part J (SIJS); USCIS Policy Manual Vol. 7, Part F, Ch. 7 (adjustment of status for SIJS)
Illinois Law	●IL Public Act 101-0121 (eff. 11/25/19) ●IL Public Act 102-0259 (eff. 08/06/21)

SIJS LEGISLATIVE HISTORY: A LONG-DELAYED FEDERAL PROCESS

Congress created SIJS in 1990 to protect vulnerable immigrant children without status in the United States. Initially, immigrant children seeking SIJS were required to establish that they had been declared dependent on a juvenile court, that they had been deemed eligible for long-term foster care, and that they had secured a determination that it would not be in their best interest to return to their home countries.



Eligibility requirements were modified in 1997 when Congress amended the statute to require that children seeking SIJS be deemed eligible for long-term foster care *because* they had suffered abuse, neglect, or abandonment. Congress also added the requirement that the Attorney General "expressly consent" to the juvenile court dependency order.

In 2008, the William Wilberforce Trafficking Victims Protection Reauthorization Act (TVPRA) modified the statute to its current version. A child may now obtain SIJ status if they have:

- ✓ been declared dependent on a juvenile court, OR committed to the custody of a State agency/ department or an individual/entity because reunification with <u>one or</u> <u>both parents</u> is not viable due to abuse, neglect, abandonment, or a similar State law basis;
- ✓ it has been determined that it would not be in the child's best interest to return to their home country; and
- ✓ the Secretary of Homeland Security consents to the grant of SIJ status.

After the changes made in the TVPRA in 2008, no new regulations were published for more than a decade. This meant that while the SIJS *statute* codified at 8 U.S.C. § 1101(a)(27)(J) contained the requirements referenced above, the existing *regulations* at 8 CFR § 204.11 still contained outdated language referring to "eligibility for long-term foster care" and "dependency on the juvenile court," which are no longer required. For many years, this created confusion among practitioners and state court judges looking for guidance.

However, on March 8, 2022, USCIS finally issued the long-awaited final rule on SIJS and related adjustment of status adjudications, published at 8 CFR 204.11, 205.1, and 245.1. In addition to updating the relevant requirements, the new rule codified age-out protections for SIJS petitioners and clarified other issues related to juvenile court jurisdiction and relevant evidence. Significantly, the rule clarified that courts are "not required to terminate parental rights to determine that parental reunification is not viable." It also provided guidance on the type of evidence required to establish SIJS eligibility where the juvenile court relied on a "similar basis" to abuse, abandonment, or neglect.

 Congress created SIJS to protect vulnerable immigrant children who are in the United States without status.

• SIJS required that children be eligible for long-term foster care.

Congress amends SIJS:

1990

1997

2008

2022

- Children must be deemed eligible for long-term foster care *because* they had suffered abuse, neglect, or abandonment.
- Added the requirement that the Attorney General "expressly consent" to the juvenile court dependency order.
- The William Wilberforce Trafficking Victims Protection Reauthorization Act of 2008 (TVPRA) modified the statute to its current version:
- Eliminates the long-term foster care requirement.
- A juvenile court may find that a child's reunification with **one OR both** parents is not viable due to abuse, abandonment or neglect.
- •USCIS published the final SIJS regulations:
- clarified that juvenile courts are not required to terminate parental rights to make a nonreunification finding
- •changed grounds for automatic revocation to protect SIJS recipients who age out before adjusting, as well as those who get married after their SIJS petition is approved
- established standards for acceptable evidence in support of SIJS petitions

SIJS LEGISLATIVE HISTORY: ILLINOIS

In response to federal law, Illinois laws regarding SIJS predicate orders have evolved over the years, with the most significant developments occurring in November 2019 and August 2021.

Immigration Act of 1990	Created SIJS for children declared dependent on a juvenile court Required that children be eligible for Long Term Foster Care (LTFC)
Illinois P.A. 93-145 (2003)	Incorporated SIJS language into Juvenile Court Act only Included dependency and LTFC requirements
TVPRA of 2008	Multiple amendments create "modern" SIJS Removes LTFC, allows children to petition for SIJS based on harm by only one parent
Illinois P.A. 101-121 (2019)	Updates IL language to remove LTFC & Incorporates SIJS language into all relevant laws (JCA, IMDMA, IDVA, Probate, Parentage, Adoption Acts)
Illinois P.A. 102 - 0259 (2021)	Conforms IL law to federal law; ensures acces to courts for youth up to 21 Allows youth 18 -21 to be placed under a guardianship and seek SIJS findings

9
NIJC SIJS Pro Bono Manual February 2025

The Special Immigrant Juvenile Consistency Public Act ("P.A. 101-121") went into effect in Illinois on November 25, 2019. P.A. 101-121 clarified that Illinois juvenile courts have the authority to make special findings for SIJS for minors who have been abused, abandoned, or neglected by their parents. The law updated six Illinois statutes that govern cases involving children: the Probate Act, the Juvenile Court Act, the Illinois Marriage and Dissolution of Marriage Act, the Parentage Act, the Illinois Domestic Violence Act, and the Adoption Act. The law standardized the definitions of abuse, abandonment, and neglect to be applied in SIJS matters across all of these statutes. This amendment made clear that many different types of courts, including juvenile, family, and probate courts, have authority to make SIJS findings. In addition, P.A. 101-121 *required* that a court enter an order with SIJS findings if supported by the evidence. However, these findings were still limited in most cases to children who were able to obtain these orders prior to turning 18, which is the age of majority in Illinois.

In 2021, Public Act 102-0259 was enacted in Illinois, ensuring that young people ages 18 to 21 living in Illinois can access the full range of SIJS protections available under federal law. P.A. 102-0259 allowed certain vulnerable youth ages 18-21 to be placed under the guardianship of an adult, and required the juvenile court to make special findings for SIJS if supported by the evidence. It also allowed existing guardianships to be

NIJC Resource!

SIJS Update In Law: Extension Of Protection, 2021

extended to the age of 21 for the purpose of seeking SIJS findings for the child. This expanded access to juvenile courts in Illinois is specific to the Probate Act, meaning that regardless of whether the youth is living with a parent or a non-parent guardian, their case would be brought as a <u>guardianship</u> in the probate courts. The youth must consent to the guardianship, and the statute provides that certain rights the youth may have as an 18-year-old, including the right to consent to their own medical treatment, are not abrogated by the guardianship.

THE SIJS PREDICATE ORDER

Only a state court that has jurisdiction to make "judicial determinations about the custody and care of juveniles" can enter an SIJS predicate order. The federal SIJS regulations refer to all such courts as "juvenile courts," but the name of the court may vary by state. In Illinois, courts that meet this definition include those that determine matters of divorce, parentage, child support, minor guardianship, child welfare, juvenile delinquency, adoption, and sometimes orders of protection. NIJC will help you determine the best

_

¹ 8 C.F.R. § 204.11

venue to file your client's petition based on the specific facts and circumstances of your case.

As a pro bono volunteer, your job will be to help your client – **the parent or proposed guardian of an SIJS-eligible child** – seek an SIJS predicate order for the child through the state court process. You will help the client file a petition in the appropriate state juvenile court, represent your client at a hearing before a juvenile court judge, and ask the judge to enter an order that contains the very specific findings required for SIJS. NIJC can then use that predicate order to help the child file for SIJS with immigration authorities. The final order <u>must</u> include **all four required elements** in order to make the child eligible for SIJS:

- 1) a custody or dependency determination;
- 2) a finding that the child's reunification with one or both parents is not viable;
- 3) due to abuse, abandonment, neglect, or a similar basis as defined by state law; and
- 4) a finding that it is not in the child's best interest to return to their home country.

1. "CUSTODY" DETERMINATION

To make the requisite SIJS findings, a juvenile court must **place the child under the custody of an individual**, or a state agency or department, <u>or</u> declare the child dependent on the court.² You will help your client seek a custody determination, which



can occur in guardianship, adoption, divorce, and parentage cases. Note that in Illinois, what used to be called "custody" for parents is now known as "allocation of parental responsibilities"³- it is okay for your final order to say this! Non-parents typically seek guardianship under the Probate Act, which also meets the custody requirement.⁴ Even a final order of adoption, in which the biological parents' rights are terminated and a new legal parent is established, meets the custody definition for this purpose. The

final order in any of these proceedings that includes special findings for SIJS is called the "SIJS predicate order."

² 8 U.S.C. § 1101(a)(27)(J)(i). In Illinois, a "dependency" determination typically only happens in child welfare proceedings, which are brought by the state's attorney and are not addressed in this manual

³ 750 ILCS 5/600

⁴ 755 ILCS 5/11

2. REUNIFICATION WITH ONE OR BOTH PARENTS IS NOT VIABLE

To meet the requirements for SIJS, your predicate order must include language stating that **the child's reunification with their parent (or parents) is not viable**. It is important that this <u>exact</u> language be used; USCIS will not accept an order that says, "the child's reunification with the parent is not recommended" or "not feasible at this time," for example. They are quite literal about this, and you should check your proposed final order with NIJC prior to presenting it to the court to ensure the language will be sufficient.

Under Illinois law, the "reunification not viable" language is <u>not</u> the same thing as terminating parental rights! It is important to make this clear to your client, and to the court – the child's parent will still be their legal parent. The intent of "reunification not viable" is simply to establish that the child is not to be returned to the custody of the abusive or abandoning parent, and that that parent does not receive any parenting time in the final order.

It is important to note that the child's reunification need only be "not viable" with one parent, not both. Thus, if a child was abandoned by their father at birth, but lived with their mother prior to entering the United States, the child's ongoing relationship with their mother should not prevent the child from establishing eligibility for SIJS if they obtain a state order with the required findings as to their father.

3. DUE TO ABUSE, NEGLECT, ABANDONMENT, OR A SIMILAR BASIS

The predicate order must also specifically state that the reason reunification is not viable is that **the child has been abused**, **neglected**, **abandoned**, **or something similar under state law**. These terms are not defined in immigration law; instead, the juvenile court must cite to the definitions in its state law. As discussed above, <u>Illinois P.A. 101-121</u> standardized these terms for SIJS purposes across all relevant statutes. The cite that you use will depend on the statute governing your case, but the definitions are the same in each statute.

Abuse

Tracks the definition in the Illinois Domestic Violence Act at 750 ILCS 60/103(1): "physical abuse, harassment, intimidation of a dependent, interference with personal liberty or willful deprivation but does not include reasonable direction of a minor child by a parent or person in loco parentis."

Abandonment

For all statutes except Juvenile Court Act: "includes, but is not limited to, the failure of a parent to maintain a reasonable degree of interest, concern, or responsibility for the welfare of the child or when one or both of the child's parents are deceased or cannot be reasonably located."

Neglect

Refers to a long definition found in the Juvenile Court Act at 705 ILCS 405/2-3, as well as the failure to perform the parental "caretaking functions" enumerated in the Illinois Marriage and Dissolution of Marriage Act at 750 ILCS 5/600(c). Both sets of definitions are based on the failure of a parent to provide for a child's physical, educational, and psychological needs.

4. NOT IN CHILD'S BEST INTEREST TO RETURN

The final requirement in an SIJS predicate order is a finding that it is not in the child's best interest to be returned to their home country. Juvenile courts are familiar with the "best interest of the child" standard. However, judges may be hesitant to make this determination if they know little about the conditions in the child's home country, or they may mistakenly assume that they are being asked to make a decision about the child's deportation. You should remind the judge that they are only being asked to make a best interest determination as they do in all children's cases; the immigration authorities will then decide whether this child will be deported or granted lawful status. Your pleadings

should explain that returning to the home country is not in the child's best interest based on factors *specific to the child*, not just general conditions in the child's home country. This determination can be based on the abuse, abandonment or neglect that would



continue if the child returned; a lack of support systems; emotional or mental wellbeing; medical considerations; and educational resources. For allocation of parental responsibilities cases in Illinois, the **best interest of the child** factors are enumerated at 750 ILCS 5/602.5(c) and 750 ILCS 5/602.7.

✓ Now that you've reviewed the four required findings for an SIJS predicate order, it's time to begin working on a case in state court!

Part 3: The State Court Process

If you are already familiar with family and probate courts in Illinois – congratulations! You are halfway to getting an SIJS predicate order. If, like many of our pro bono partners, you have not appeared in these courts, do not fear. NIJC, along with our partner organization Chicago Volunteer Legal Services (CVLS), provides technical support via phone, email, and reference materials throughout the state court process. In addition to NIJC-specific trainings, CVLS also offers extensive volunteer resources: https://www.cvls.org/volunteer/volunteer-resources/.

WHAT TYPE OF CASE DO I FILE?

The first requirement of an SIJS predicate order is that it be issued by a "juvenile court," defined as "a court located in the United States having jurisdiction under State law to make judicial determinations about the custody and care of juveniles." There are many different types of courts in Illinois that meet this definition; they include domestic relations/parentage, child welfare, guardianship, adoption and juvenile delinquency courts.

Your job as the pro bono attorney is to help your client (the parent or proposed guardian) obtain the state court predicate order needed for the child to apply for SIJS. NIJC will advise you which type of case you should file, and in what kind of juvenile court.

Allocation of Parental Responsibilities

- Governed by the IMDMA (750 ILCS 5)
- Filed by married or unmarried parents

Parentage

- Governed by the Parentage Act (750 ILCS 46)
- Filed with a petition for APR

Guardianship

- Governed by the Probate Act (755 ILCS 5/11)
- Filed by a nonparent

Post-18 Guardianship

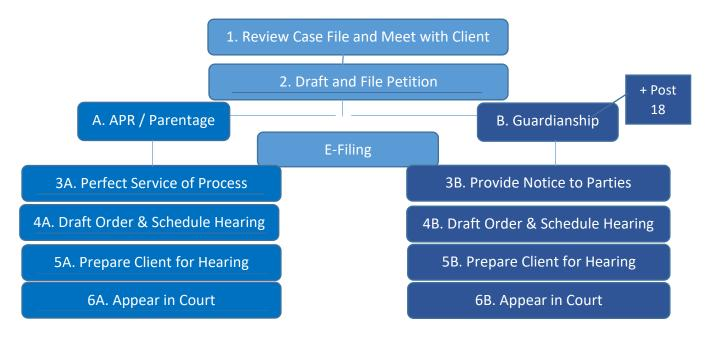
- Governed by the Probate Act Section 11-5.5(e)
- Filed by a parent or non-parent
- APR a petition for sole allocation of parental responsibilities (APR) is filed by a
 parent, in a family or domestic relations court. A petition for APR can be filed as

⁵ 8 CFR § 204.11

- part of a divorce, if the parents are married, or independently, if the parents are unmarried. This order must be entered before the child turns 18.
- Parentage a petition to establish parentage is filed by a parent, in a family or domestic relations court. If the child's father's name is not on the birth certificate, you may need to file a petition to establish paternity along with your petition for APR. The APR judgment is necessary because a paternity determination alone does not meet the "custody" requirement for SIJS. This order must be entered before the child turns 18.
- **Guardianship** –if the petitioner is not the parent, they should file a petition for guardianship of a minor, which is filed in the probate court. This order must be entered before the child turns 18.
- **Post-18 Guardianship** if the child is between 18 and 21 years old, the parent or proposed guardian should file a petition for post-18 guardianship under Section 11-5.5(e) of the Probate Act. This order must be entered before the child turns 21.
- Other SIJS predicate orders can also be obtained in child welfare, juvenile
 delinquency, and adoption proceedings. This manual does not specifically address
 these kinds of cases, but you are welcome to reach out to NIJC if you have
 questions about SIJS in these contexts.

PREDICATE ORDER CASE ROADMAP

For each type of case discussed in this manual, you should follow the general roadmap outlined below. More specific steps and procedures will be discussed in each section.



STEP ONE: REVIEW CASE FILE AND MEET WITH CLIENT

Pro bono attorneys should review the case file in full, with the NIJC cover letter, as soon as possible after receiving the file. The NIJC cover letter contains important information and deadlines for the client's case, including whether the child is about to turn 18 (or 21).

NIJC attempts to obtain relevant documentation from clients and will share these documents with the pro bono attorney. For instance, the child's birth certificate is often included in the initial case file. Some of the documents may need to be translated; it is important to review and identify those documents sooner rather than later to allow ample time for translation. The pro bono volunteer is responsible for language services. Upon review of the file, pro bono attorneys may identify additional documents that would be useful in supporting the factual determinations of abuse, abandonment, or neglect. The attorney should work with the client to obtain these documents.

The client in an SIJS predicate order case is the petitioning parent or guardian. NIJC

Q: At NIJC, who is the client in an SIJS predicate order case?

A: The parent or guardian!

advises the client when their case has been assigned to a pro bono attorney. Often, clients have waited months for assignment to an attorney and are eager to hear from their new lawyers. NIJC requests that pro bono attorneys contact the client shortly after reviewing the case file.

The case file will provide the client's best contact information and the client's preferred language. If the client speaks a language other than English, **the pro bono attorney will be responsible for hiring an interpreter**. Attorney-client meetings should be conducted in the client's best language.

Working with an interpreter can be difficult! Remember that:

- Friends and family should NOT be used to interpret.
- Speak directly to the client, not to the interpreter.
- Allow enough time for all information to be interpreted.

*See our

Training on Working with Interpreters.

At the initial meeting, the main objective is to build rapport with the client and gain a deeper understanding of the facts in the case. Attorneys can use the information from the case file to guide the discussion. Attorneys should describe the SIJS process and possible outcomes at the initial meeting. The SIJS process can be confusing for clients, so take time to explain the steps involved to your client. Explain also that you will be helping with the state court process, while NIJC will handle the immigration process.

It is important to manage the client's expectations before filing the case. Make sure the client understands that it is not guaranteed that the judge will grant the predicate order.

Even after a predicate order is issued, this is just the first step in a long path to the desired immigration outcome for the child.

Although the client is the petitioning parent or guardian, some judges want to hear briefly from the child at the final hearing, particularly if the child is a teenager. NIJC recommends that attorneys meet with the parent/guardian and the child separately, both to preserve confidentiality and privilege, and because some topics regarding parental harm and domestic violence may be difficult to discuss in front of others.

STEP TWO: DRAFT AND FILE PETITION

Your petition will look slightly different depending on the type of case you will be filing – see your referral packet for samples from NIJC. The pleadings look like standard family court pleadings but should contain specific details that are important for the SIJS process. Specifically, they should:

- Allege facts sufficient to support parental abuse/abandonment/neglect
- Describe why it is not in the child's best interest to return to home country,
- Include a request for SIJS findings in the prayer for relief
- Avoid any mention of parent/sponsor's own immigration status or involvement in child's journey to the United States

Language in the petition should mirror the **three findings that are needed** in the final order for immigration purposes.

- 1. the child's reunification with one (or both) parents is not viable
- 2. ...due to abuse/neglect/abandonment pursuant to [appropriate IL definition],

AND

3. it would not be in the child's best interest to return to their home country.

NIJC will need to review your draft petition prior to filing. You should also review the entire petition with the client prior to having them sign. If necessary, arrange for an interpreter to read the petition to the client in the client's native language before the client signs the English version. It is important that the client verifies that everything in the petition is accurate and that the client understands what they are signing.

In addition to the petition, the client may need to sign some additional documents, depending on the type of case being filed. The documents and processes below are

based on the requirements for Cook County. Other counties in Illinois may have specific forms or procedures; you will need to check the court's website or call the clerk to ensure that you have everything you need.

E-FILING IN ILLINOIS

E-filing is now mandatory in all Illinois courts. NIJC uses the Odyssey eFileIL service, which is available free of charge. Visit http://efile.illinoiscourts.gov/index.htm for more information about e-filing, including different e-file services. Instructions and training videos for the Odyssey service are available at: https://odysseyfileandserve.zendesk.com/hc/en-us/sections/360010234812.

For Cook County cases, you will also need to register for the Cook County Attorney Portal "CCC Portal" to access documents in your case. Register at: https://cccportal.cookcountyclerkofcourt.org/CCCPortal.

A Note About Fee Waivers

Neither you nor the client should pay any filing fees. NIJC clients are considered clients of a "civil legal services provider" and are entitled to an automatic waiver of fees (called a "CLSP") under 735 ILCS 5/5-105.5(b) ("When a party is represented in a civil action by a civil legal services provider or attorney in a court-sponsored pro bono program, all fees and costs relating to filing, appearing, transcripts on appeal, and service of process shall be waived without the necessity of a motion for that purpose." See the Appendix for a sample CLSP.

NIJC provides a sample CLSP form along with your case file. You should fill out, sign, and scan your CLSP along with your initial documents, to waive fees associated with the case. See the Appendix for more details on E-filing with a CLSP.

This next step will differ depending on the court. The first subsection will review APR and Parentage cases, the second subsection will review Guardianship cases, including guardianship for youth between 18 and 21 years old.

A. APR AND PARENTAGE CASES

As described above, petitions for sole allocation of parental responsibilities (APR) and parentage are both filed in the domestic relations court. A petition for APR can be filed alone, as part of a divorce, or together with a petition to establish paternity. NIJC will advise you which type of case to file.

You will need to prepare the following documents to initiate the case:

□ Domestic Relations Cover Sheet (Cook County only)□ Petition for Allocation of Parental Responsibilities (signed by client)

Memorandum of Law in Support of SIJS Findings - APR (see NIJC sample)
Affidavit of Military Service (signed by client)
Summons or Affidavit for Service by Publication (signed by client)
Civil Legal Service Provider form (CLSP)

Your Petition should be drafted based on NIJC's samples, available online. The remaining documents are forms that should be available on your county court's website. NIJC's samples are based on Cook County; if you are in another county you will need to reach out to find out if there are different forms required. Once you have your petition drafted and your additional forms assembled and signed, you are ready to file the case.

To E-file an APR Case in Cook County

- From your dashboard, click "Start a New Case"
- Location: Cook County Domestic Relations Chicago.
- Category: Domestic Relations General Proceedings
- Case Type: Petition for APR
- "Case Cross-Reference Number" is the attorney's Cook County Attorney number. *Pro bono* attorneys may use NIJC's attorney number.
- Fill out Petitioner (your client) and Respondent information
- Filing type: "efile" not "efile and serve"
- Upload and name each of your documents, choosing the type that most closely resembles your documents (e.g., "Complaint/Petition"). If your filing does not resemble any of the options, type a description in the Filing Description box and save changes.
 Your filing is non-confidential.
- Payment account: Waiver. See e-filing instructions on how to create a Waiver account fo CLSP cases.
- Under Return Date, click Verify to skip. Save changes, agree to submission, review summary.
- Once submitted, the Clerk's Office will send an e-mail confirming that the e-filing system
 has received your filings, and another one within 48 hours confirming if your filing has
 been accepted or rejected. If accepted, the email will include your file-stamped copies,
 which you should save. If rejected, contact NIJC.

STEP 3A: SERVICE OF PROCESS

In APR and parentage cases, the respondent parent must receive formal **service of process**, which refers to specific procedures to give actual or constructive notice to the

other party in a case. Service may be achieved through personal or substitute service, through publication, or may even be waived if the respondent signs a consent.

- 1. **Personal Service** → a sheriff or other individual appointed by the court personally delivers documents to the respondent.
- 2. **Publication** → If respondent's whereabouts are unknown, notice of the action is published in a local newspaper or online service.
- 3. Consent to Custody & Waiver of Service → Respondent agrees and signs, making service unnecessary.

In other cases, the parent may be deceased, and you will need to prove that fact to the court by attaching a translated death certificate to your petition. Under these circumstances, traditional service on the deceased parent should be unnecessary but the pro bono attorney should file a copy of the original death certificate and a translation of the death certificate (if applicable) as an exhibit to the petition.

1. Personal Service

If the parent is in Illinois and their address is known, the sheriff may serve them with a summons. Alternatively, a court may appoint an individual over 18 and not a party to the case to provide personal service.⁶ Personal service outside the State must be in a like manner as service within the State. If the respondent has submitted to jurisdiction, personal service outside the State of Illinois has the same effect as personal service within the State. If the respondent has not submitted to jurisdiction, then personal service outside the state has the same effect as service within Illinois by publication.⁷

In a typical NIJC SIJS case, one or both parents are outside of Illinois, and often outside of the United States. Typically if the parent resides outside of the United States, publication is the most efficient option, even if your client knows more or less where the parent is. This is because the process for personal service in a foreign country can be onerous and costly for families, and typically is not necessary for SIJS findings.

If you have discussed with your NIJC mentor attorney and determined that you should proceed with personal service outside of Illinois rather than publication, you should do the following:

- Have your client contact someone who is over 18 who is willing to deliver a copy
 of the filing in person to the Respondent, and then fill out an affidavit of service
 showing that personal service has been completed.
- File a Motion for Special Process Server, requesting the individual be appointed by the court to serve Respondent. Once the Motion is granted:
- Have your entire filing, including the petition, supporting documents, and summons, translated into the Respondent's native language

-

⁶ 735 ILCS 5/2-2-202(a)

⁷ 735 ILCS 5/2-208

- Send the translated documents to the appointed special process server to deliver to the Respondent
- Have the process server fill out an Affidavit of Special Process Server, including
 the date, time and address that they personally served the Respondent. This
 affidavit should be signed and witnessed, notarized if possible, and returned along
 with a copy of the person's ID document
- File the Affidavit of Special Process Server with the court to show the date process was served.

Whether personal service is completed by the sheriff or another individual, the respondent has 30 days from the date of return of service to file an appearance. If no appearance is filed within that time, you may file a Motion for Default and proceed to final hearing in the case.

2. Service by Publication

Service by publication is appropriate in circumstances where the respondent 1) resides or has gone out of the State; 2) on due inquiry cannot be found; or 3) is concealed



within the State, so that process cannot be served.⁸ If any of these circumstances apply, the client must sign an Affidavit for Service by Publication showing that service is not possible. In Illinois, publication can be made in a newspaper published in the county in which the action is pending. This means there is no need to try to publish notice in the Respondent's home country!

After the client signs the Affidavit, you will file it along with a motion for publication. Your judge will review the motion, and

if they approve, provide an order approving publication. Send the order and affidavit along with a copy of your file-stamped CLSP to your local newspaper or publication service – in Cook County it's www.publicnoticenetwork.com. You will get a response with your publication and default dates.

3. Consent and Waiver

In many SIJS cases, a parent may be willing to agree to sole custody to the petitioning parent and waive service of process. This is something you want to explore with your client at the outset, as it could save you the time and effort of attempting to formally serve a parent. Typically, your client would have a conversation with the respondent parent in

Practice Pointer

Even an abusive or neglectful parent may be willing to sign a consent and waiver of service. Discuss this possibility with the client <u>first</u>.

order to find out if they will consent. You as the attorney may also call the respondent to explain the consent process, but you will need to be careful to clarify that you do not

_

NIJC SIJS Pro Bono Manual

^{8 735} ILS 5/2-206

represent the respondent and cannot give them legal advice. If the respondent is willing to sign a consent and waiver form, you will draft one (NIJC has samples) and determine the best way to send it for signature.

For clients who live in another country, you will need to find out whether there is a physical address where they can send and receive mail. If not, you may be able to find a person or local business with an email address or fax number who can receive and print out the consent form for the parent to sign. Typically, a document like this should be notarized to establish the signer's identity; however, many of our clients cannot afford a notary, which can cost hundreds of dollars in some countries. Discuss with your NIJC mentor attorney whether this is an option in your case.

In addition to consenting to custody and waiving service, you may be able to use such a signed document from a parent to acknowledge paternity, if that is an issue in your case. Check with NIJC, as multiple samples are available.

Other Considerations: Hague Service

The Hague Convention on the Service Abroad of Judicial and Extrajudicial Documents in Civil or Commercial Matters ("Hague Service Convention") is an international agreement that outlines specific procedures that are acceptable for service of process in member countries. A full list of member countries is available on the



Convention website; note that Honduras, Guatemala, and El Salvador, where many of NIJC's clients are from, are <u>not</u> parties to the Hague Service Convention. Mexico is a party, and personal service to a Mexican respondent will need to comply with the Convention.

If your respondent is in a country that is party to the Hague Service Convention, you will not be able to complete personal service simply by appointing a Special Process Server as described above. Instead, you will need to follow the procedures outlined by the Convention, which involve submitting specific documents to the country's Central Authority, which will in turn arrange for service in the manner permitted in the receiving state. This process can take many months, so if there are viable alternatives, they should be explored.

For example, if the respondent's address is not known, the Hague Service Convention does not apply, and **normal service via publication is permitted**. Likewise, if you have a respondent who will sign a consent and waiver of service, Hague service becomes unnecessary. If you believe the Hague Service Convention may be implicated in your case, reach out to NIJC.

Some Notes About Jurisdiction

Service of process and personal jurisdiction, while related, are not the same thing. Service ensures the respondent is properly notified about the case. If the respondent lives in Illinois and is personally served, service is sufficient for the court to take jurisdiction over them. If the respondent has never been to Illinois, the court may not have personal jurisdiction over them even if they have been properly served. For an Illinois court to exercise personal jurisdiction over a nonresident served outside the state, you would need to show that the respondent has some minimum contacts with Illinois.

Fortunately, in most child custody matters, personal jurisdiction over an absent parent is not required for a court to enter a custody determination. The statute governing jurisdiction in child custody cases is the Uniform Child Custody Jurisdiction and Enforcement Act, or UCCJEA. Under the UCCJEA, if a child has lived in Illinois with a parent or a person acting as a parent for at least 6 consecutive months immediately before the commencement of a child custody proceeding, Illinois is considered the child's "home state," and Illinois courts have jurisdiction to enter a custody order. This means that in most cases, you should be able to obtain a custody order with the special findings for SIJS regardless of whether you have personal jurisdiction over the respondent parent.

Uniform Interstate Family Support Act

750 ILCS 22/201

(Jurisdiction Over Nonresident)

- submission to jurisdiction
- resided with the child in IL OR resided in IL and provided support for the child
- the child resides in IL as a result of the acts or directives of the individual
- any other basis consistent with the constitution

In cases where you need the court to establish parentage (such as where the father's name is not on the birth certificate), you may need personal jurisdiction over the respondent. If this is an issue in your case, there may be alternate strategies, such as having the respondent sign a Voluntary Acknowledgement of Paternity (VAP) or a written submission to jurisdiction. It may also be sufficient in some cases for the court to make factual findings as to a respondent parent without formally entering an order of paternity. If neither of these is possible, there are a number of options for a court to take jurisdiction over a nonresident in a proceeding to determine parentage; reach out to NIJC to discuss the best strategies.

Parenting Classes

Cook County requires completion of an online parenting course called Children In Between for all custody matters. It takes approximately 4 hours and is available in English & Spanish. However, some judges will waive this requirement in our SIJS default cases; you will need to check with your judge.

STEP 4A: DRAFT PROPOSED ORDER & SCHEDULE FINAL HEARING

A "prove-up" is a short hearing before a judge when a case is *uncontested*, such as when it has been settled by agreement or default. Almost all SIJS cases proceed on default. However, once service has been perfected, attorneys should review the docket for 30 days to check for an appearance or response by the respondent. If the respondent files an appearance or response, please notify NIJC immediately. If no appearance is filed, you will be able to proceed to default and proveup.

As of this writing, Cook County requires <u>two</u> separate hearings: one to enter an order of default against the Respondent, and the second to hold the proveup hearing. We recommend that practitioners check the <u>Cook County Domestic Relations homepage</u> for the most recent applicable standing orders, and review them prior to hearing. A list of current email addresses and Zoom links for Cook County Domestic Relations judges can be found on the court's website as well. As this information is frequently updated, you should check with NIJC or CVLS for the most current procedures if they are unclear.

Upon scheduling your final hearing, if your Respondent was served by any means other than publication, you will need to file a Notice of Motion and serve them with it, along with a copy of your Certificate and Motion for Default, and a copy of your proposed judgment.

Documents for Final Hearing

Prior to the prove-up, draft the proposed final order - called a Judgment for Allocation of Parental Responsibilities – based on NIJC's templates. In addition to the standard APR language, the final order MUST contain the required SIJS findings.

SIJS "MAGIC LANGUAGE!"

- The child's reunification with their parent(s), [name], is not viable;
- 2. ...due to abuse/abandonment/neglect under Illinois law (you should cite to the appropriate definition in the IMDMA or Parentage Act); plus a brief factual description and
- 3. It would **not be in the child's best interest to return** to their home country [briefly state why].

It is **ESSENTIAL** to allow NIJC to review and approve the final order before presenting it to the court. You also must make sure that you are not doing anything to prejudice the client's immigration proceedings. This means that striking a balance between bare-bones and too much information about the factual bases for the SIJS findings, and also cross-check any facts set forth in your documents to ensure that they are consistent with anything presented to immigration authorities. Including too much information in your pleadings increases the possibility of inconsistencies in the immigration proceedings.

In addition to the **proposed judgment**, you will need to prepare several documents in

advance of the final hearing, and **provide the judge with courtesy copies** (usually via email, several days in advance; check your judge's standing order for specifics):

Ш	Uniform Prove-up Sheet
	Court Reporter Information Sheet
	Copy of Petition for APR
	Memorandum of Law in Support of SIJS
	Findings
	CLSP
	Order for Free Transcript
	Order on Prove-up (28-Day Order)
	Affidavit of Military Service
	Affidavit of Service of Summons or Notice of
	Completion of Service by Publication or signed
	Consent & Waiver of service
	Certificate & Motion for Default
	Copy of Children in Between Online Parenting
	Class Certificate ⁹

Drafting the Affidavit of Military Service

If the client personally knows that Respondent is not in the military, write "Respondent is known to reside and work as a civilian."

If the client is not sure, create an account and conduct a search on: https://scra.dmdc.osd.mil/scra
Then write: "Petitioner has no knowledge. Petitioner's attorney ran a search pursuant to the Service members Civil Relief Act website."

□ Proposed Final APR Judgment with SIJS Findings (the SIJS predicate order)

Most of these documents are available as fillable forms on the Cook County court's website.

Finally, in your communication with the court prior to the final hearing, make sure you request an interpreter if necessary, and a court reporter. Although the court provides official interpreters, it can be beneficial to bring a private interpreter. Court interpreters are in high demand, which can mean attorneys may need to wait several hours for an interpreter to arrive. Private interpreters can also be helpful in explaining what is happening before and after court.

STEP 5A: PREPARE THE CLIENT FOR HEARING

Prior to the hearing, you will prepare the client to testify as to the contents of the petition. It is helpful to provide the client with a copy of the petition in the client's native language prior to the meeting so the client can take the time to review it prior to the meeting.

Because the hearing is uncontested, you can ask leading questions in a yes/no format. You should practice these ahead of time so that your client feels comfortable. The client

NIJC SIJS Pro Bono Manual February 2025

_

⁹ This is technically required in all cases involving minor children; however, we've found that not all judges require it when the case is a default matter for SIJS purposes. You will need to check with your judge.

will not be subject to a cross-examination, but may need to answer the judge's questions. Sometimes the judge briefly questions the client and/or the child. The judge may clarify facts about the client's current living situation, or how the client plans to provide for the child.

The most important thing for the client to know is that they should answer every question honestly. If the client does not understand a question, the client should say so rather than guess what the judge means.

Remember that hearsay evidence is not admissible, so if the petitioner has no personal knowledge of the abuse/abandonment/neglect to the child, look for other ways to get that evidence in (admissible documentary evidence, observations of child's behavior, occasionally testimony of an older child, etc.). The hearsay statements of a child regarding abuse may be admissible if <u>corroborated</u> & <u>reliable</u>. Please see NIJC's Sample Prove-up Script in the Appendix for suggestions regarding evidentiary issues.

STEP 6A: APPEAR IN COURT

Hearings in Cook County are held via Zoom; check the court's website for the most recent court contact information and Zoom links. If your client is not able to easily proceed via Zoom (i.e., has a fully charged device with a reliable signal and is comfortable with the Zoom platform), you may need to plan to meet your client in person to connect to Zoom together.

When you are admitted to the virtual courtroom, the judge will ask everyone to identify themselves for the record. Next, the clerk will swear in the client. Using the Prove-Up Script (see Appendix), briefly describe why you are before the court. Judges in family courts are often used to seeing the same types of routine matters; because SIJS is different than the usual, it can initially be met with skepticism. If the judge is unfamiliar with SIJS, you may refer them to the Memo of Law that you filed, specifically the 2019 amendments that clarify judges' authority to make these findings.

Sometimes, a judge may ask why you are seeking an order of allocation of parental responsibilities for a 16- or 17-year-old who is almost an adult. Although the SIJS findings are a significant reason for bringing such a case for an older child, it is important to keep in mind the other benefits that an order of custody or guardianship can bring to a child. For example, in addition to the stability of having a lawful guardian, a formal order can help facilitate school enrollment, registering for health insurance, making emergency medical decisions, and in some cases, obtaining a passport or other identification. Explaining this may help a state court judge feel more comfortable entering a custody order for an older child, and will also strengthen the "bona fides" of the child's application with USCIS, who want to see that the predicate order was not obtained *solely* for immigration purposes.

After answering any questions, the judge may have about SIJS or the requested findings, begin your direct exam using the Sample Prove-Up Script.

Young children are generally neither expected nor allowed in court; however, if the child is a teenager, you may ask your client to make sure the child is available in case the judge wants to hear from them. This is usually just to confirm that the child is doing well and wishes to live with the petitioner. The judge should not ask the child in great detail about the abuse, abandonment or neglect.

For an example of a typical proceeding, please see NIJC's Sample Transcript of Proceedings.

Possible Outcomes and Next Steps

At the end of the hearing, the judge will either (a) grant the order; (b) continue the case; or (c) deny the order. No matter the outcome, take time after the hearing to explain to the client what has happened and next steps.

It is possible the judge could continue the case. Sometimes judges order parents to complete parenting classes before granting allocation of parental responsibilities. Other times, judges may want to see more detailed briefing regarding their authority to grant the SIJS predicate order findings. If the case is continued, check with NIJC right away to discuss what happened and what next steps may be.

Fortunately, it is unusual for judges in in Illinois to outright deny SIJS predicate orders. If this happens, please contact NIJC immediately and explain the outcome carefully to the client. It is important to act quickly in order to comply with any appeal deadlines.

If the judge <u>grants</u> the order, you will likely need to wait a couple of days for the final signed order to be emailed to you. Advise the immigration attorney immediately after the proceedings, and forward the order as soon as you receive it. Assuming the order is sufficient, ensure the client has a copy of the order, then send a copy of the original order along with the full state court file to NIJC. The immigration attorney will file the predicate order with the child's SIJS petition.

B. GUARDIANSHIP CASES

If the child is under the age of 18 and living with a non-parent, <u>or</u> over 18 and living with either a parent or non-parent, the SIJS predicate order case will be filed as a probate guardianship. The order of guardianship over a minor meets the definition of a "custody" determination required by INA § 101(a)(27)(J), and the probate court entering it meets the definition of "juvenile court" at 8 C.F.R. § 204.11. Note that in Illinois, post-18 guardianships only meet these requirements for SIJS *because* they are in the "Minor Guardianships" section of the Probate Act, which explicitly states that the court retains juvenile jurisdiction over the child for this purpose. A guardianship for an adult with

disabilities, for example, would not meet these requirements and therefore would not be sufficient for an SIJS predicate order.

Typically, a guardianship allows someone other than a parent to "step into the shoes" of a parent. Under Illinois law, the legal guardian has decision-making authority and legal responsibility for the child, which will allow them to secure medical treatment for the child, enroll the child in school, add the child to their health insurance, and provide shelter for the child. The proposed guardian does <u>not</u> need to have lawful immigration status in the United States, but does need to live in the venue where the case is filed. The guardian does not have to be biologically related to the young person. Guardians can be family friends, teachers, religious figures, or any other responsible adult in the child's life.

To qualify to be a guardian¹⁰, an individual must:

- be 18 years old or over;
- live in the United States;
- not be "of unsound mind;"
- not be an adjudged person with a disability
- not have been convicted of a felony (subject to limited exceptions)

The client will also need to have the appropriate documentation to initiate a guardianship case:

- the child's birth certificate
- a death certificate of the parent(s), if applicable
- a photo ID for the proposed guardian (this can be a passport or consular ID; a work permit; a Chicago City Key, or a driver's license or state ID)

Although NIJC screens clients for all of the above requirements, you will be responsible for helping the clients gather the necessary documentation. If NIJC already has any of the required documents, they will be included in your case file.

If, after meeting with your client, you believe they may have trouble meeting the requirements or obtaining documents, please reach out to NIJC. For more tips on the initial meeting with your client, refer back to Part Three, Step One, "Review Case File & Meet with Client."

Once you have met with the client and reviewed the case file, your next step is to begin drafting your petition. The Petition for Guardian of a Minor is a court form of only a couple of pages, typically available on the court's website. Your client will only be seeking Guardianship of the Person of a minor; there is almost never an estate involved for NIJC clients. Because this is an SIJS predicate order case, you will need to add some additional information to your Petition to request the specific findings for SIJS. See Part Three, Step Two, "Draft and File Petition," for tips. You can choose to either include this

_

¹⁰ 755 ILCS 5/11-3

for Guardianship with SIJS Findings. You will need to draft the following documents, based on your samples from NIJC: ☐ Probate Cover Sheet (Cook County only) ☐ Civil Legal Service Provider (CLSP) Form (fee waiver) ☐ Petition to Appoint Guardian of a Minor, including request for SIJS findings. o If the minor is over 14, they should sign the Nomination of Guardian, which can be included at the end of the petition ☐ Exhibit A (list of people entitled to notice): Parents and Adult Siblings Signed and notarized Appearance & Consent forms by parents & adult siblings (normally applicable only when family members are in the U.S.) o An Affidavit for Service by Publication for each adult on Exhibit A (Publication is the most common form of service for family members living abroad or whose whereabouts are unknown) ☐ Oath and Bond – No Surety (this must be signed and notarized) ☐ Proposed Order Appointing Guardian, including SIJS findings (do not file) ☐ Memo of Law in Support of SIJS (only for cases outside of Cook County) All of these documents except the Memorandum and Proposed Order are available as forms on the Cook County Court's website, but you may wish to use NIJC's samples to ensure all the SIJS language is included. You should always make sure your documents comport with the most recent requirements of the court you are working in: this may involve checking your local court's website or calling the clerk of court. Once your documents are drafted, send them to your NIJC technical support attorney(s) for review. After NIJC approves your drafts, you will review & sign the following documents with the client: ☐ Petition (signed by Petitioner and Minors over 14) ☐ If applicable: Affidavits for Publication (signed by Petitioner) ☐ Oath & Bond (signed by Petitioner, must be notarized) ☐ CANTS background check form (Cook County only; all adults in Petitioner's home must sign this)

information in the form petition, or draft your own petition based on NIJC's Sample Petition

E-Filing Your Case

If you are not familiar with the e-filing systems, the Illinois Courts website has resources and training, including more detailed instructions on creating an account, setting up a waiver account to file with a CLSP fee waiver, etcetera at:

https://www.illinoiscourts.gov/self-help/how-to-e-file/
For Cook County cases, you will also need to register for the Cook County attorney portal ("CCC Portal") at:

https://cccportal.cookcountyclerkofcourt.org/CCCPortal. This will allow you to download orders entered in your case.

Once you have all of your documents are drafted and signed, you are ready to efile!

- ✓ File your Cover Sheet + Petition + Exhibit A in one PDF, plus CLSP in a separate PDF. If using Odyssey, file together in the same "envelope" via a waiver account.
- ✓ This will automatically generate a court case number and date, which will appear on the file-stamped documents you will receive in 24-48 hours.

Once your filing is accepted and you have a court date, your next step is to provide notice to the appropriate parties.

STEP 3B. PROVIDE NOTICE TO APPROPRIATE PARTIES

In guardianship cases, formal service of process is not required, but parents and adult siblings are entitled to **notice** of the proceedings. If you have addresses, you will send them a Notice of Motion via certified, return receipt mail (or Fedex). Include the Zoom information for remote hearings from the court's website. If you do not have viable addresses, or if the parties whereabouts are unknown, you have two options:

- Publication: This is the most common form of notice for our Cook County cases. In Cook County Probate Court currently, you can send the affidavits straight to the publication service. In other courts, you may be required to file a motion to request permission to publish.
 - E-file all Affidavits for Service by Publication, plus your CLSP form, as soon as possible after initiating your case.
 - You will need separate Affidavits to publish separate notices for each person entitled to notice.
 - Send (1) Affidavits, (2) CLSP Form, and (3) Petition, to the Chicago Daily Law Bulletin for Cook County cases (<u>www.publicnoticenetwork.com</u>), or the local publication service.
 - o In a few weeks, you will receive via email a Certificate of Publication.
- 2. **Appearance and Consent**: the parent or adult sibling signs waiving the notice requirement and consenting to the guardianship. It must be both signed and notarized, which means it may also be difficult to obtain in countries where notaries are very expensive. It must be translated and accompanied by a certified translation. In Cook County, this is not preferred.

Background Checks (Cook County only)

In Cook County, all adults in the proposed guardian's home must be fingerprinted and undergo criminal background checks, in addition to a CANTS (Child Abuse and Neglect

Tracking System) background check. Note that if an adult living in the home refuses to submit to a background check, this could prevent the order from being entered. Background checks are not e-filed, but copies of the consent forms and proof of background check must be provided to the court via email ahead of the hearing. Note that most other counties do not require this process; check your local court procedures.

Background Checks

In Cook County, CANTS (DCFS) and LEADS (criminal) background checks are required before a guardianship order can be entered. Background checks can sometimes take weeks to come back, so they should be completed right away.

- As soon as you have a case number, email a draft Order for Free Fingerprinting, filled out with your client's information, to <u>probatecrt1806orders@cookcountycourt.com</u>. The judge will enter it and email it back to you.
- Have all adults take the signed Order to room 701 of the Daley Center to get fingerprinted for free, bringing you the receipt.
- Alternatively, all adults in the home may get fingerprinted at an approved private provider. Private providers cost an average of \$60 per person.
- Send the signed CANTS forms and LEADS receipts for all adults in the home to clerk Emrhan Slaton at <u>Emrhan.Slaton@cookcountyil.gov</u>.
- Results will be sent directly to the court. The judge will confirm they've cleared on the day of the hearing.

IMPORTANT: Court Forms & Procedures Vary By County!

Outside of Cook County, you will need to verify procedures with the local court clerk, particularly the requirements for notice and publication.

STEP 4B. DRAFT PROPOSED ORDER & SCHEDULE FINAL HEARING

Prepare a proposed final order ahead of the hearing and send to NIJC for review. In addition to the standard guardianship language, the final order MUST contain the required findings for SIJS:

SIJS "MAGIC LANGUAGE!"

- 1. The child's **reunification** with their parent(s), [name], **is not viable**;
- 2. ...due to abuse/abandonment/neglect under Illinois law (you should cite to the appropriate definition in the Probate Act); plus a brief factual description and
- 3. It would **not be in the child's best interest to return** to their home country [briefly state why].

It is **ESSENTIAL** to allow NIJC to review and approve the final order before presenting it to the court. You will need to make sure that you are not doing anything to prejudice the client's immigration proceedings, which will require cross-checking any facts set forth in your documents to ensure that they are consistent with anything presented to immigration authorities.

Cook County Probate hearings are held via Zoom; check the court's website for the most recent contact information. You may also consult CVLS's website for detailed information about remote hearings in Cook County. In preparation for your final hearing, make sure all required processes are complete:

Parents and adult siblings have a) been notified via return receipt mail and you have receipts; b) filed notarized consents; or c) been notified via publication and 30 days have passed.
All adults in the household have completed their background checks and fingerprints have returned.
Proposed guardian has signed & notarized the Oath and Bond; minor has signed the Nomination if over 14
Request interpreter $\underline{\text{well}}$ ahead of hearing (email judge or coordinator, check with court clerk for who to ask)
e to five days before your hearing, you should email courtesy copies of your essed order and other relevant documents to the judge. Your email should include of:
Your initial filing: Cover Sheet and Petition with Exhibits; CLSP

NIJC SIJS Pro Bono Manual February 2025

☐ Memorandum in Support of SIJS Findings☐ Child's Birth Certificate with translation

Parent's Death Certificate with translation (if applicable)
Certificate of Publication [and/or certified mail return receipts, and/or Appearance
and Consent forms] for parents and adult siblings;
CANTS Consent Form for all adult household members;
Fingerprint receipt for all adult household members;
Signed and notarized Oath and Bond of Representative- No Surety by proposed
guardian;
Proposed Order for Appointment of Guardian of Minor (with SIJS findings)

STEP 5B: PREPARE THE CLIENT FOR HEARING

Prepare the client's testimony for final hearing. For the most part, the judge will address your client directly, and ask questions to verify the contents of the petition. Children over five should plan to be present, and the judge may ask them questions as well. If the child is school-aged, the judge will want to see that the child is enrolled in school. If you will be using an interpreter, make sure the client knows to speak in short phrases and wait for interpretation. If the client does not understand a question, they should say so rather than guessing at an answer. Your client will likely be nervous; you can let them know that the hearing should be short and uncontested, and that their only job is to tell the truth.

Make sure to send the client Zoom instructions and ensure they know how to access the hearing. This includes confirming that the client has a working device and strong signal, and knows how to use the platform. If your client seems to be struggling, you may want to have them in person with you, so that you can connect to Zoom together. If you are unfamiliar with Zoom, you may wish to review CVLS's Zoom training: https://www.cvls.org/2020/06/18/zoom-in-the-time-of-covid/.

STEP 6B: APPEAR IN COURT

When you are admitted to the virtual courtroom, the judge will ask everyone to identify themselves for the record. You should introduce yourself, the client, and anyone else present for your case. You should also flag for the judge that you will be seeking certain special findings as part of this guardianship pursuant to Section 11-5.5 of the Probate Act, and refer them to your Proposed Order (and Memo of Law if they are unfamiliar with SIJS). Many judges at this point are already familiar with SIJS and will not have further questions; however, you should be prepared to explain SIJS and the judge's authority under Illinois law if necessary.

Sometimes, a judge may ask why you are seeking an order of guardianship for a teenager who is almost an adult. Although the SIJS findings are a significant reason for

bringing such a case for an older child, it is important to keep in mind the other benefits that an order of custody or guardianship can bring to a child. For example, in addition to the stability of having a lawful guardian, a formal order can help facilitate school enrollment, registering for health insurance, making emergency medical decisions, and in some cases, obtaining a passport or other identification. Explaining this may help a state court judge feel more comfortable entering a custody order for an older child, and will also strengthen the "bona fides" of the child's application with USCIS, who want to see that the predicate order was not obtained *solely* for immigration purposes.

If all goes well, the judge will grant your final order with the special findings. A copy of the order signed by judge will be **either** sent to you via email **or** uploaded to the CCC Portal for you to download. You should provide a copy to the client and NIJC right away. The court will also issue "Letters of Office," which will arrive in the mail (directly to client's address on file) a few weeks later.

If the judge denies or continues the case for any reason, contact NIJC right away to discuss next steps, including appeal.

SPECIAL INSTRUCTIONS FOR POST-18 GUARDIANSHIP CASES

As discussed in Part 2 above, Illinois recently enacted legislation ensuring that vulnerable youth have access to juvenile courts for the purpose of obtaining SIJS predicate orders up until the age of 21. Public Act 102-0259 created a new subsection in the Probate Act, found at 755 ILCS 5/11-5.5(e), which specifically extends the definition of "minor" to include "an unmarried person who is less than 21 years old who consents to the appointment of a guardian or the continuation of a guardianship after the age of 18." A court entering such a post-18 guardianship will still be acting as a "juvenile court" for the purposes of 8 C.F.R. 204.11.

To file a post-18 guardianship, you will for the most part be following the same processes with the same forms described in the Guardianship section above. There are a few significant differences to keep in mind:

The child is eligible to be appointed a guardian until they turn 21. Therefore, your new "urgent" deadline is before the child's 21st birthday (the case should be completed well before that deadline if possible).

A petitioner in a post-18 guardianship must be over the age of 21.
Typically, the petitioner in a guardianship case is a non-parent; this new section specifically allows <i>parents</i> to seek a guardianship for a child over the age of 18.
The minor must sign a consent to guardianship, and there are specific provisions protecting the minor's rights to consent to their own medical treatment, along with

certain other rights they may have achieved at 18. See NIJC's Sample Consent of Minor to Post-18 Guardianship.

☐ In Cook County, if parents have "voluntarily relinquished" custody of the child, notice by publication is not required in post-18 cases. See NIJC's sample post-18 petition to ensure this language is included.

As this is a somewhat new area of law, you may encounter confusion or pushback from judges (How can we appoint a guardian of minor to an 18-year-old? Why would this person need a guardian? Why is a *parent* seeking guardianship?)

In anticipation of some of these questions, you will want to include some additional information in your petition as to why this youth is particularly vulnerable, and ways in which a guardianship can help to address some of the harm caused by parental abuse, abandonment or neglect. This law was enacted in acknowledgement of the unique vulnerability of 18- to 21-year-olds who have suffered this harm and are in need of both the stability of lawful status, and the additional supports that an order of guardianship can provide. For example, the section specifically allows referrals for "psychological, educational, medical, or social services that may be deemed necessary as a result of parental abuse, abandonment, or neglect, or for protection against trafficking or domestic violence." Sec. 11-5.5(e)(7).

In preparing this type of case, you should thoroughly review the statute itself, as well as NIJC's sample documents, particularly the Sample Memo in Support of Special Findings for Post-18 Guardianship. If you encounter any questions or pushback from court, don't hesitate to contact NIJC right away.

Part 4: Celebrate! NIJC on Social Media

Congratulations! You have helped put a vulnerable immigrant child on a path to stability and safety!

In accompanying a family through the SIJS predicate order process, you have not only opened a door to lawful status for the child; you've given them the opportunity to exercise some agency over their lives, and to experience a system that can work for them instead of against them. This is life-changing for many of our clients.

We would love to celebrate your victory and have you share your experiences with others. While we love to see client victory photos (with the client's permission, of course), please check with NIJC before posting photos of immigrant minors on social media. Please DO tag us in any media involving your NIJC case.

Connect with NIJC



/ImmigrantJustice



@nijc



/ImmigrantJustice



National Immigrant Justice Center



/ImmigrantJustice



Immigrantjustice.org/subscribe



Immigrantjustice.org/donate